
Timers Fully programmable Type DHA52





CARLO GAVAZZI

- Fully programmable timing unit
- The function is designed with the BHF PC software
- Waveform design capability:
 up to 16 status changes
 each status time range 0.1 s to 100 h
 programable trigger input event
 time steps can be set from the front knob
- Full reprogrammability of the timing functions
- Repeatability: ≤ 0.2%
- Output: 5 A SPDT relay
- For mounting on DIN-rail in accordance with DIN/EN 50 022
- 17.5 mm DIN-rail housing
- Combined AC and DC power supply
- LED indication for relay status and power supply ON

Product Description

DHA52 is a fully programmable timer to allow execution of self-designed timing functions. The function can be prepared using the free PC software BHF and connecting the unit to a PC. The user can decide to

leave to the front knob for final setting the adjustment of one of the time steps. For mounting on DIN-rail. 17.5 mm wide housing suitable both for back and front panel mounting.

Ordering Key	DHA 52 C M24 S16
Housing —	
Function ———	
Type ————	
Item number———	
Output —	
Power supply———	
Time steps	

Type Selection

Mounting	Output	Housing	Supply: 24 VDC and 24 to 240 VAC
DIN-rail	SPDT	Mini-D	DHA 52 C M24 S16

Time Specifications

Time Specifications		
each step 0.1 to 1 s 1 to 100 s 6 to 600 s 60 to 6000 s 0.1 to 10 h 1 to 100 h		
≤ 0.1% +/- 10 ms of the set value for each step ≤ 5%		
≤ 0.2%		
≤ 0.05%/V ≤ 0.2%/°C		
Close the trigger contact between pins A1 and Y1 ≥ 100 ms ≥ 200 ms		

Output Specifications

Output	SPDT relay
Rated insulation voltage	250 VAC (rms)
Contact Ratings (AgSnO ₂) Resistive loads AC 1	μ 5 A @ 250 VAC
DC 12 Small inductive loads AC 15 DC 13	5 A @ 24 VDC 2.5 A @ 250 VAC 2.5 A @ 24 VDC
Mechanical life	≥ 30 x 10 ⁶ operations
Electrical life	\geq 10 ⁵ operations (at 5 A, 250 V, cos φ = 1)
Operating frequency	< 7200 operations/h
Dielectric strength Dielectric voltage Rated impulse withstand voltage	2 kVAC (rms) 2.5 kV (1.2/50 μs)

Supply Specifications

Power supply Rated operational voltage through terminals A1, A2	Overvoltage cat. II (IEC 60664, IEC 60038) 24 VDC ± 15% and 24 to 240 VAC + 10% -15%, 45 to 65 Hz
Voltage interruption	≤ 10 ms
Rated operational power	1.5 W



Function/Time Setting

Upper knob:

Time setting on relative scale for the selected steps: 1 to 100 with respect to the chosen range.

T-RUN PCABLE PCABLEII (optional):

Connected to the parallel port of your Personal Computer allows complete programming of function and timing for the unit using the software BHF.

Accessories

T-RUN PCABLE/PCABLEII (optional):

To be connected to the parallel port of your personal computer.

BHF software: to be downloaded from the CARLO GAVAZZI site following the links for software download. See the website www.carlogavazzi.com/ac

General Specifications

Power ON delay	≤ 100 ms
Indication for	
Power supply ON	LED, green
Output relays ON	LED, yellow
, ,	(flashing when timing)
Environment	(EN 60529)
Degree of protection	IP 20
Pollution degree	2 (IEC 60664)
Operating temperature	-20° to +60°C, R.H. < 95%
Storage temperature	-30° to +80°C, R.H. < 95%
Housing dimensions	17.5 x 81 x 67.2 mm
Weight	75 g
Screw terminals	
Tightening torque	Max. 0.5 Nm according to
	IEC 60947
Approvals	UL, CSA
CE Marking	Yes
EMC	Electromagnetic Compatibillity
Immunity	According to EN 61000-6-2
Emission	According to EN 61000-6-3
Emission	According to EN 61000-6-3

Mode of Operation

With DHA52 it is extremely simple to obtain self-designed timing functions just preparing two diagrams with the PC configuration sofware BHF: one describing what happens at power on and one at the trigger (closing or opening). This allows a variety of applications that only fantasy is able to determine.

After preparing the function on your PC it is enough to connect the T-RUN PCABLE or PCABLEII to the plug and program the unit. DHA52 becomes your self-customized timer with exactly the function you needed. The time values can be

selected for setting with the knob according to what stated with BHF. Refer to BHF software for more information.

Example:

Setting a 3-blinks function plus a start activity.

As soon as the power supply is applied three pulses are executed. Each one is separated by the following one by one second and the duration is respectively 4, 3, for the first two pulses and from 1s to 100s for the third one, depending on the position of the front knob, that can be set just in time. Closing the trigger contact caus-

es the three 1 s pulses. In every case, after finishing the planned sequence, the unit waits for the new trigger. In case of trigger event before finishing the power on sequence, the trigger sequence starts.

Additional load

It's possible to wire an additional load (i.e. a relay) between pins Y1 and A2, driven by the trigger contact without damaging the device.

Relay ON: See operation diagrams

Note 1:

The power supply voltage MUST be switched OFF while the modular plug is connected to the unit.

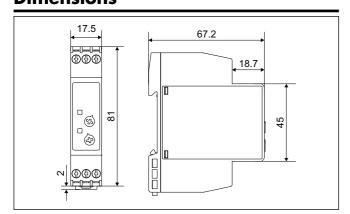
Note 2:

DHA52 can be reprogrammed (e.g.: in case of change of function or during the testing phase) several times using every time the same procedure.

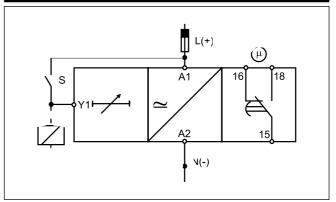
Note 3:

The above example is just a small instance to show how easy is to obtain more and more nice and useful functions using DHA52.

Dimensions



Wiring Diagram





Operation Diagrams

